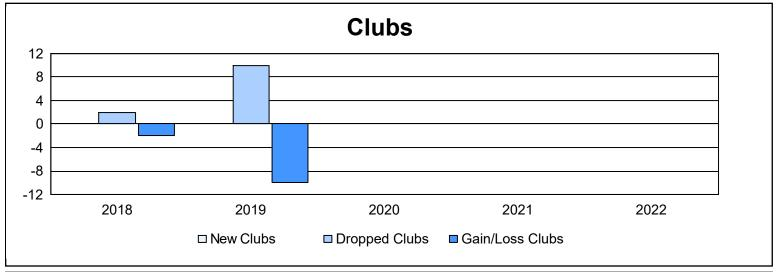
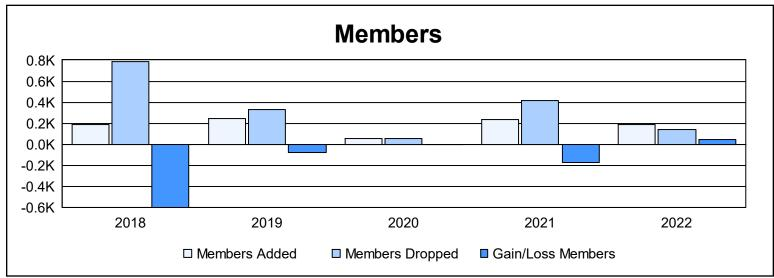
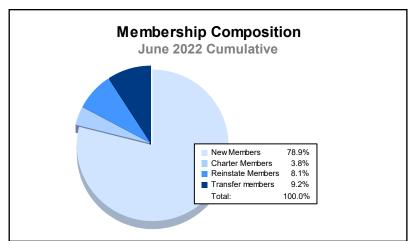
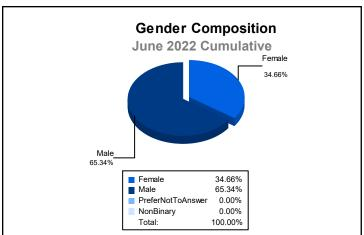
District 394 As of June 2022 Cumulative

Year	New Clubs	Dropped Clubs	Gain/ Loss Clubs	New Members	Charter Members	Reinstate Members	Transfer Members	Total Member Added	Total Members Dropped	Gain/ Loss Members
2017-2018	0	2	-2	113	54	3	18	188	787	-599
2018-2019	0	10	-10	111	92	29	16	248	330	-82
2019-2020	0	0	0	10	21	8	12	51	56	-5
2020-2021	0	0	0	184	15	7	33	239	416	-177
2021-2022	0	0	0	146	7	15	17	185	144	41
Average	0	2	-2	113	38	12	19	182	347	-164









MBR0065 Page 2 of 2 8/10/2022 3:06:18PM